Look at the graphs and answer the questions.

1. Which graph has 2 The more than

() A

Ов

 $\bigcirc c$

 \bigcirc A and B

2. Which graph has 1 car and 2 trucks?

 \bigcirc A

Ов

 $\bigcirc c$

 \bigcirc A and B

3. Which graph has the same amount?

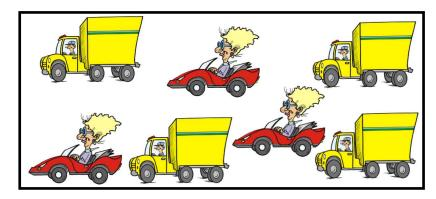
 \bigcirc A

Ов


⊖ c

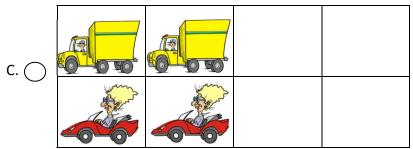
 \bigcirc A and B

Look at the picture and analyze the graphs below.



Fill in the circle of the graph that shows the number of cars and trucks.





©The Learning Patio